

PK 7.001 SLD 1 | PK 7.001 SLD 3 | PK 7.501 SLD 5

DUE TO INTELLIGENT LIGHTWEIGHT DESIGN

LIFETIME EXCELLENCE



FUNCTIONALITY AND SAFTEY REDUCED TO A COMMON DENOMINATOR

- High value retention due to coating technology
- High degree of user-friendliness thanks to optional radio remote control
- Optimised dead weight





ABILITY TO WORK EFFICIENTLY AT THE HIGHEST LEVEL

9 Highlights



Single Link More power on the hook The knuckle joint significant improves the crane's motion geometry. **High Speed Extension** For efficient assignments

The High Speed Extension speeds up the extention boom system. Crane works faster and more efficiently.



Coating technology

Top quality surface protection at a glance

The KTL coating lays the foundation for a perfect surface protection. Afterwards the components are either coated in the powder-coating facility or are finished with a two-componentstopcoat. High value retention and excellent corrosion protection for the whole life of a crane.

HPSC*

Maximum utilisation of the working range

The variable stabiliser positioning of the High Performance Stability Control System allows the full lifting capacity of the crane to be used, even when working within tight spaces.



Paltronic*

Comfort and safety

The PALTRONIC, PALFINGER offers the latest control electronics for the series production crane. The custom designed electronic operates and monitors the crane and offers more efficiency in use and safety.

Radio remote control* Dialogue with the operator

PALFINGER radio remote controls are equipped with linear lever or cross lever and provide the greatest possible comfort for the operator. All SLD 5 models with LED-Display inform the crane operator about the different operating conditions.



Hose equipment for attachments* Enhances versatility

The hose equipment offers an easy means of connecting auxiliary equipment. The hose equipment is guided in hose trays for protection.

Lighting package*

More crane safety particularly at dusk and dark

LEDs which backlight the control panel make it easier to read off the crane functions and provide the crane operator with a quick overview of the entire panel during the working process. LED warning lights in the supporting cylinders mean greater safety for crane operator and passers-by.

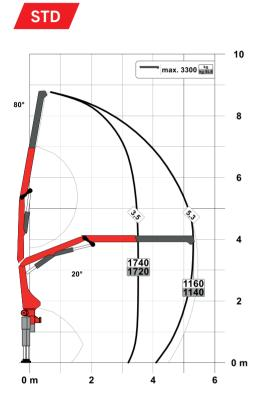


Control console All information at a glance

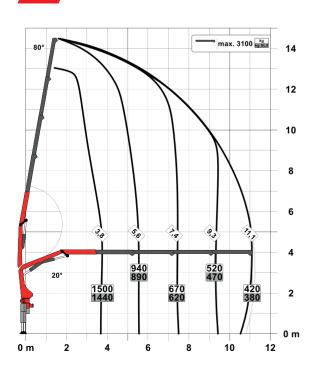
All important information about the crane can be seen on the main control stand. A digital indicator counts and displays the operating hours. Ergonomic control levers and the optional lighting package provide increased safety and comfort even in poor visibility conditions.

PK 7.001 SLD 1 (NON-CE)

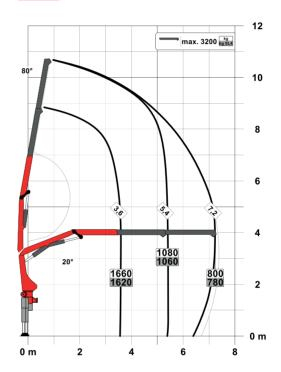
PERFECT DIMENSIONS



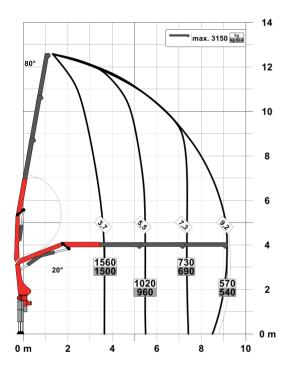
С



Α







SLD 1 (NON-CE)

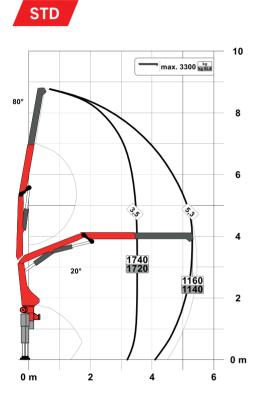
- Single Link
- Optional:
 - Overload protection OSK
 - Radio remote control
- NON-CE mode

Technical specifications EN 12999 HC1 HD4/S2

Max. lifting moment	6.2 mt/60.4 kNm	44530 ft.lb
Max. lifting capacity	3300 kg/ 32.4 kN	7300 lb
Max. hydraulic outreach	11.2 m	36' 9''
Max. manual outreach	12.9 m	41' 12''
Slewing angle	400°	
Slewing torque	0.8 mt/ 7.8 kNm	5750 ft.lb
Stabiliser spread (std./max.)	3.0 m/ 5.0 m	9' 10''/ 16' 3''
Fitting space required (std.)	0.66 m	2' 2''
Width folded	2.2 m	7' 3''
Max. operating pressure	330 bar	4785 psi
Recommended pump capacity	from 20 l/min to 30 l/min	5.3 US gpm 7.9 US gpm
Dead weight (std.)	750 kg	1650 lb

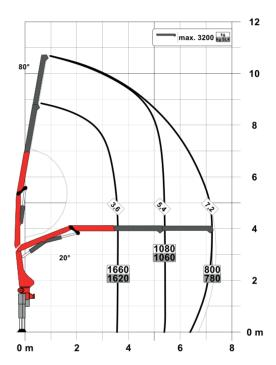
PK 7.001 SLD 3

PERFECT DIMENSIONS




С

Α







SLD 3

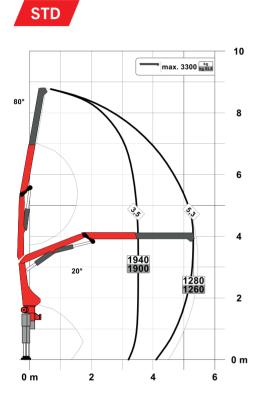
- Single Link
- Paltronic overload protection
- Optional:
 - Stability monitoring system ISC-S (standard for CE), HPSC-L, HPSC-E
 - Radio remote control
- NON-CE and CE model

Technical specifications EN 12999 HC1 HD4/S2

Max. lifting moment	6.2 mt/ 60.4 kNm	44530 ft.lb
Max. lifting capacity	3300 kg/ 32.4 kN	7300 lb
Max. hydraulic outreach	11.2 m	36' 9''
Max. manual outreach	12.9 m	41' 12''
Slewing angle	400°	
Slewing torque	0.8 mt/ 7.8 kNm	5750 ft.lb
Stabiliser spread (std./max.)	3.0 m/ 5.0 m	9' 10''/ 16' 3''
Fitting space required (std.)	0.66 m	2' 2''
Width folded	2.2 m	7' 3''
Max. operating pressure	330 bar	4785 psi
Recommended pump capacity	from 20 l/min to 30 l/min	5.3 US gpm 7.9 US gpm
Dead weight (std.)	750 kg	1650 lb

PK 7.501 SLD 5

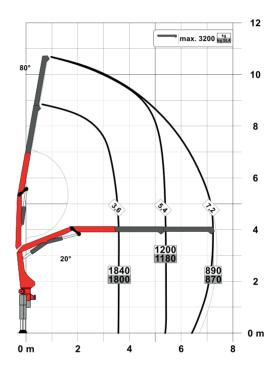
PERFECT DIMENSIONS



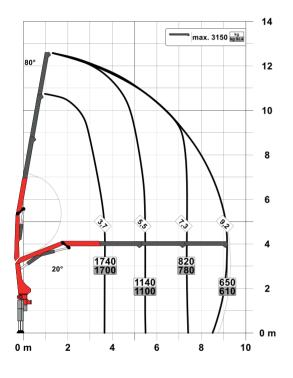
С

0 m

Α







SLD 5

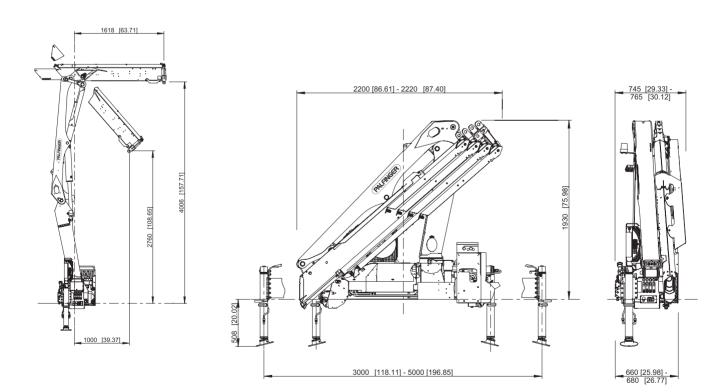
- Single Link
- Paltronic overload protection
- E-HPLS
- Load Sensing valve
- Radio remote control with LED display
- Optional:
 - Stability monitoring system ISC-S (standard for CE), HPSC-L, HPSC-E
- NON-CE and CE model

Technical specifications EN 12999 HC1 HD4/S2

Max. lifting moment	6.8 mt/ 66.9 kNm	49340 ft.lb
Max. lifting capacity	3300 kg/ 32,4 kN	7300 lb
Max. hydraulic outreach	11.2 m	36' 9''
Max. manual outreach	12.9 m	41' 12''
Slewing angle	400°	
Slewing torque	0.8 mt/ 7.8 kNm	5750 ft.lb
Stabiliser spread (std./max.)	3.0 m/ 5.0 m	9' 10''/ 16' 3''
Fitting space required (std.)	0.66 m	2' 2''
Width folded	2.2 m	7' 3''
Max. operating pressure	360 bar	5220 psi
Recommended pump capacity	from 30 l/min to 40 l/min	7.9 US gpm 10.6 US gpm
Dead weight (std.)	780 kg	1720 lb



DIMENSIONS



KP-PK7/75SLDM2+EN

Cranes shown in the leafl et are partially optional equipped and do not always correspond to the standard version. Country-specific regulations must be observed. Dimensions may vary. Subject to technical changes, errors and translation mistakes.

PALFINGER.COM